



AC 2000 Series Transmission



SPECIFICATIONS

General Ratings	
Input Power Max Net	175 HP (130kW)
Input Torque Max Net	590 lb.ft. (8300Nm)
Input Speed Max	3000 RPM

Direction of Rotation (Viewed from Input)	
Input	Clockwise
Output	Clockwise (Forward Ranges)

	Speeds	
	Forward	4
Г	Reverse	3

Mounting	
Direct	SAE#3 Dry Converter Housing With Flex Plate Drive
	2 Sides Mounting Pads and Cradle Mounting Recommended
Remote (Optional)	Input Flange and Two Side Mounting Pads

Gearing Gearin		
Туре		
Range Gears	Constant Mesh, Spur Type, Counter Shaft and Planetary	
Transfer Fears	Constant Mesh, Spur Type	

Transmission Gear Ratio (Doesnot include torque converter ratio)					
	Forward	Reverse	AFCC	Forward	Reverse
	F1=4.98	R1=4.83		F1=6.03	R1=4.45
ADDC 1316	F2=2.30	R2=2.23		F2=3.68	R2=3.15
ADDC 1516	F3=1.38	R3=1.34		F3=2.23	R3=1.64
	F4=0.79			F4=1.58	
	F4=0.48 (Optional)			F5=0.97	
				F6=0.58	

Torque Converter	
Туре	Single Stage, 3-elements, Polyphase (Standard)
Stall Torqe Ratio	AVTEC 300 Torque Converter - 3.01:1 (Standard); 2.2:1 (Optional)

Clutches	
Туре	Hydraulically-Actuated, Spring Released, Oil Cooled Multidisc and
	Automatically Wear Compensating





Engine Driven Power Take-Off		
Implement Pump Drive		
Rating	130 HP (97 kW) (Max) Intermittent Power @ 2000 to 3000 rpm	
	110 HP (82 kW) (Max) Continuous Power @ 2000 to 3000 rpm	
Mounting Pad	SAE C, 2/4 Bolt; SAE B, 2 Bolt	
Spline Size	SAE C, B (Reducer), SAE BB (1:1 Ratio Only)	
Ratio	0.91 x Engine Speed (STD); 1.00 x Engine Speed (Optional)	

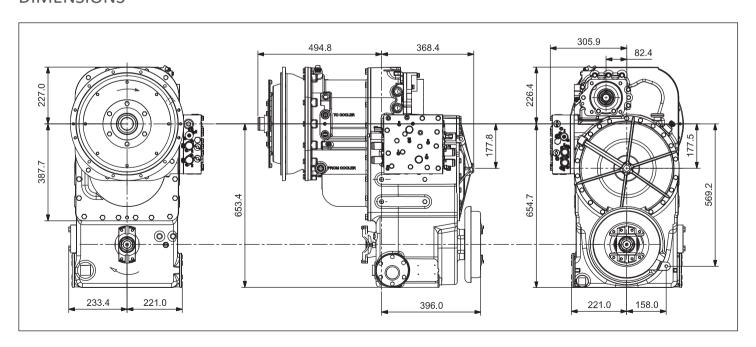
Accessory Drive	
Rating	30 HP (22 kW) (Max) Continuous Power @ 2000 to 3000 rpm
Mounting Pad	SAE A 2 Bolt
Spline Size	SAE A or B
Ratio	0.91x Engine Speed (STD); 1.00 x Engine Speed (Optional)
Speed Sensing	Output (STD), Engine, Turbine (Optional)

Control Valve Body	
Types	Electro Hydraulic

Oil System		
Oil Type	Hydraulic Transmission Fluid; Type C-4	
Oil Capacity	acity 32 Litres (8.5 U.S. gal) (Less External Circuits)	
Filter	AVTEC Furnished Remote Mounted	

Size		
Length, Max, Approx.	890 mm	
Width, Max, Approx.	552mm	
Height, Max, Approx.	881 mm	
Weight, Max, Approx.	476 kg	

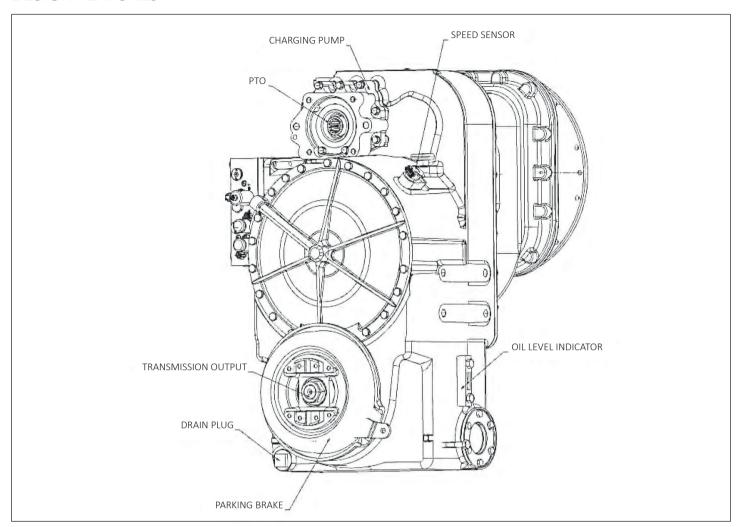
DIMENSIONS

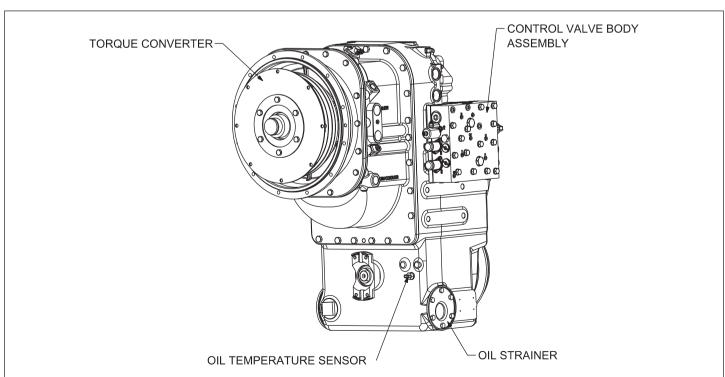






DESIGN FEATURES









CAPABILITY HIGHLIGHTS

- The only Indian player with the capability to design and Manufacture Complete Transmission Aggregates and spares for the off Highway industry.
- The business operates out of its modern manufacturing facility at Hosur and Chennai in Tamil Nadu, India.
- Supplies complete Hauling and Cycling, Powertrain and Automatic Transmission Aggregates in 50-3300 HP range for mining, construction, material handling, railways and Defence Application.
- Serves a broad array of applications including Loaders, Dump trucks, forklifts, Railway OHE cars, Cranes and Oil rigs.
- Significant experience in exports especially intricate components like shafts, planetary systems and large housings.
- All plants are accredited with international quality certification such as TS 16949, ISO 9001, ISO 14001 and TPM excellence award.

